How to voice broadcasting via mobile phone

Solution 1. work with IP PBX

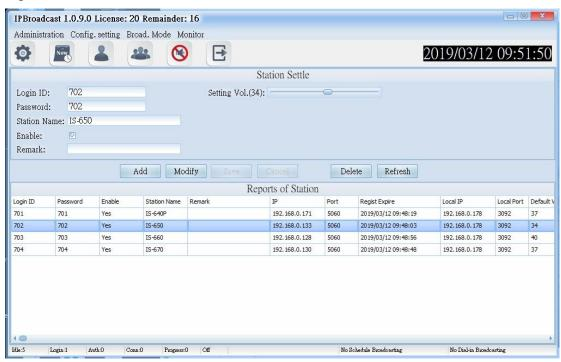
your mobile phone can install softphone e.g Zoiper

Then your mobile phone also register to your ip pbx as extension

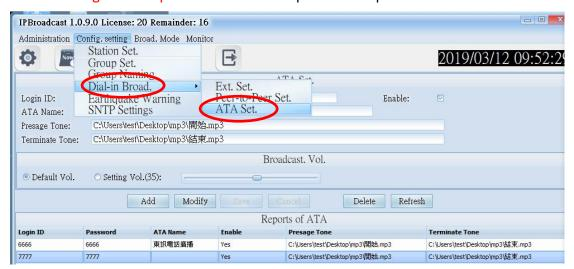
You can call speaker extension and voice broadcasting directly

Solution 2.work with IBS:

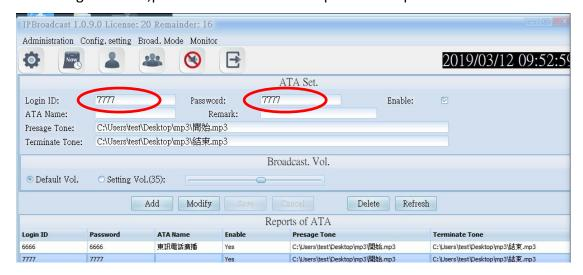
Please set all speakers as a broadcasting point. (please read user manual) e.g IS-650 is 702



Then set a login id and password for mobile phone's softphone



We set login id 7777, password 7777 for mobile phone's softphone



Mobile phone side

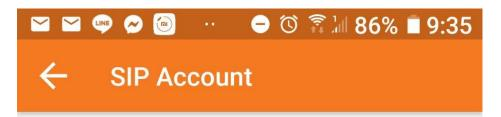
You can download Zoiper as follows.



應用程式內購

Register to IBS Account:7777 Password:7777

lp: IBS ip:3092



Account Name

Authentication

IBS IP:3092

Host

:3092

Username

Password

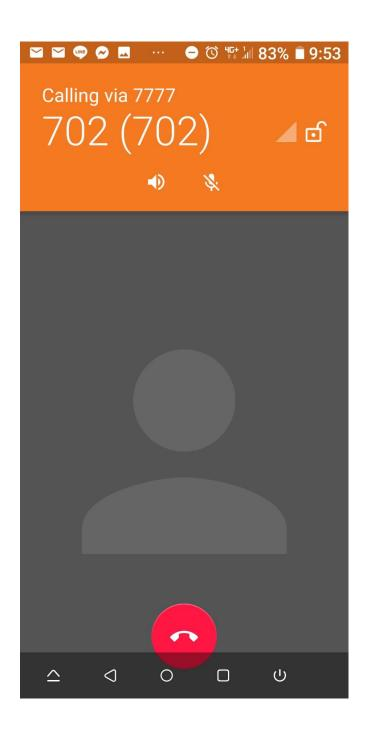
Optional

Authentication User

Outbound Proxy



Call 702



Solution 3. work with IBS and IP PBX

Register IBS as a IP PBX extension e.g 104

IPBroadcast 1.0.9.0 License: 20 Remainder: 16				
Administration Config. setting Broad. Mode Monitor				
	2 2	◎ 🕒		2019/03/12 10:33:01
Unregister				
Regist.PBX Information				
Regist. PBX:		Regist. Expire (sec.):	300 🗘	
PBX IP:		Ext. User ID:		
PBX Port:	5060 \$	Ext. Password:		
IVR Information				
Password Req.:				
Password:				
Presage Tone:				
Terminate Tone:				
Broadcast, Vol.				
Default Vol.				
Modify Confirm Cancel				
Idle:5 Login:0	Auth:0 Conn:0 P	oguess:0 Off	No Schedule Broadcasting	No Dial-in Broadcasting

You can make call to ip pbx via mobile phone

Then enter extension 104

Then you can hear ivr "please enter broadcasting id"

Then you can enter 702(is-650 horn speaker broadcasting id) to voice broadcasting

*this part can set password(option) . only administer can call in to voice broadcasting